



Charmaine Thaner, M.A.
Advocate
charmaine@cspeda.cm
208-340-5874
www.cspeda.com

How to Create Solutions With Possibility Thinking



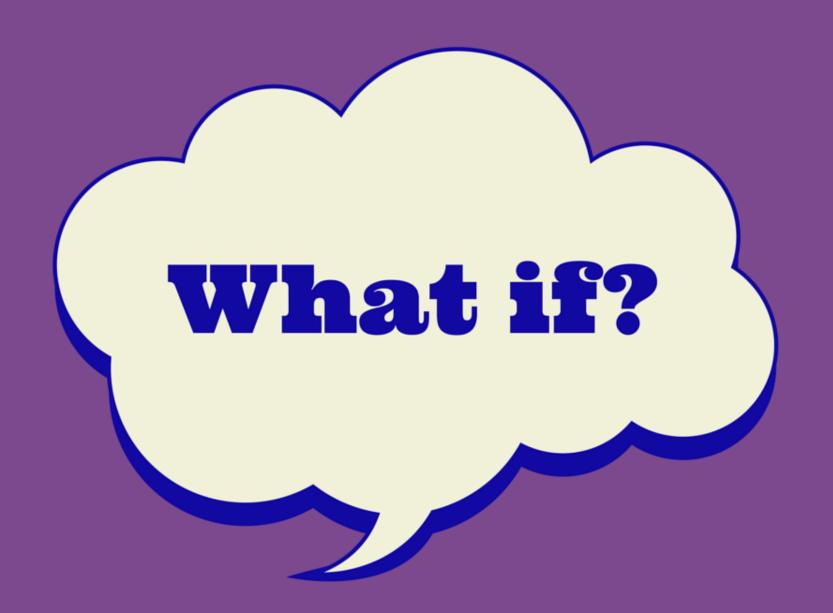
"We don't do it that way."

"It won't work."

"It's not possible."

"That is against policy.

We can't do that."







Workshop Outcomes

- 1. Identify how team members' roles can determine their perceptions.
- 2. Learn how Possibility Thinking tools can increase communication and collaboration.
- 3. Discover how the results from Possibility Thinking sessions can be included in IEPs.
- 4. Understand benefits of Thinking Outside The IEP Boxes.

HELLO my name is

Special Educator



Advocate **Public**

Speaker

HELLO

my name is

Parent of son with Down syndrome

HELLO

my name is

General Education **Teacher**

HELLO

my name is

University Adjunct Instructor

Response Guide

Key Ideas







Seeing the world as it isn't

Clip from https://www.youtube.com/watch?v=9Il_D3Xt9Wo

What Box Are You In?



Advocate



Parent



Special Educator

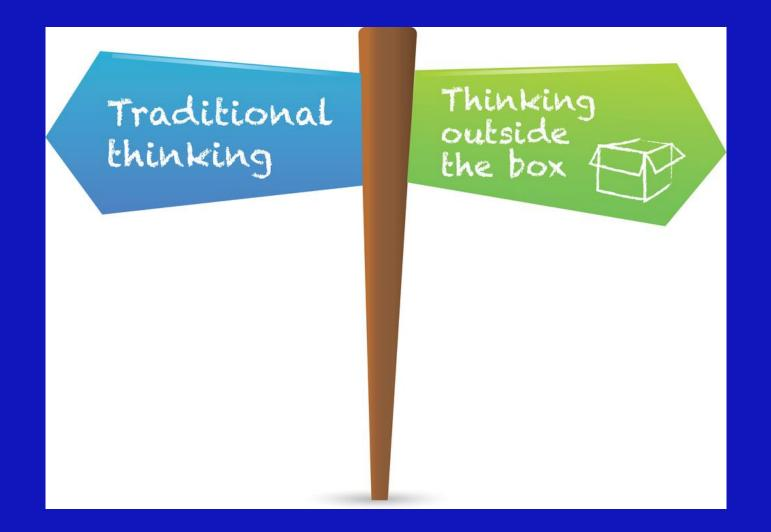


General Educator



Administrator





Problem Solving

- 1. Identify concern (2 minutes)
- 1. Analyze the concern (3-5 minutes)
 Why is it a concern? Give brief history.
 What has already been tried? Is this a
 problem at school and at home?
- 3. Clarify specific goals (2 minutes)

Chalfandt & Pysh, 1989

Problem Solving

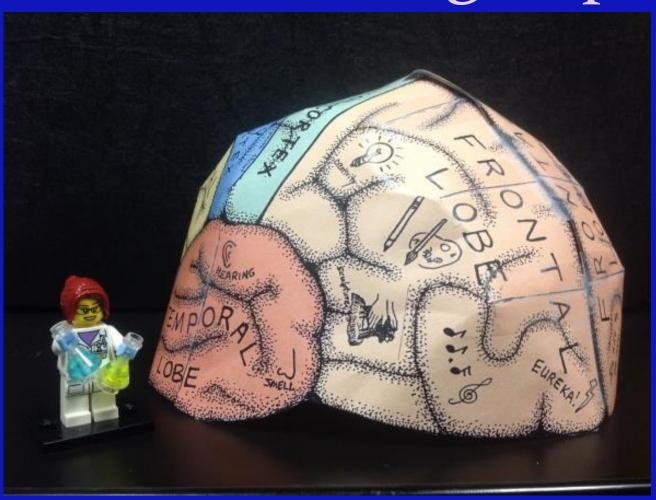
- 4. Brainstorm solutions (8 minutes)
- 5. Teacher and parent select solution and make a plan (10 minutes)
- 6. Follow-up and ongoing support (3 minutes) Specify times for follow-up and collaboration.

Chalfandt & Pysh, 1989

When could this Problem Solving Strategy be used?

Amend the IEP With Results of Problem Solving Meeting

Put Your Thinking Cap On



De Bono's Six Thinking Hats




Look at important decisions from different perspectives.

Six Thinking Hats


https://www.youtube.com/watch?v=gFqAAI7FYus




Overview: Where are we now? What have we done so far? What are we trying to do?



Information: What are the facts? What information do we need to get? What is most important? How valid is this?




New ideas/creativity:
What new ideas are
possible? What can we
create? What are some
possible ways to work
this out?



Benefits/Assessing Value: What are the good points? What are the benefits?



Judgment/Weak points: Will it work? Who does it affect? What is the evidence to support this?



Gut feelings: How do I feel about this right now?



Summarize: What will we do next? What decisions have we reached?

Benefits of Using Six Thinking Hats

- *look at problems, decisions, and opportunities systematically
- *generate more ideas and solutions
- *shorter & more productive meetings
- *reduce conflict among team members

Benefits of using Six Thinking Hats

- *create dynamic, results oriented meetings that encourage participation
- *go beyond the obvious to discover effective alternate solutions
- ***spot** opportunities where others see only problems
- * think clearly and objectively

Benefits of using Six Thinking Hats

- *view problems from new and unusual angles
- *make thorough evaluations
- •see all sides of a situation
- *achieve significant and meaningful results

Amend the IEP With Results of Six Thinking Hats Discussion



Teachers and families learn from each other and work toward improving student performance.




Collaboration is done with mutual respect and trust.



Important to listen without offering solutions too soon.



There will be challenges and we can use our skills to create solutions.





Collaborative Special Education Advocacy

Charmaine Thaner
Advocate, Public Speaker
charmaine@cspeda.com
208.340.5874
www.cspeda.com